Technical sheet :

MT 1135 EASY ST5

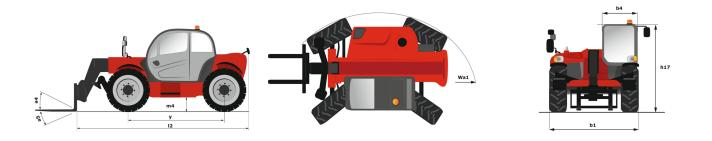




MT 1135 EASY ST5 Created on November 14, 2022 at 2:41:12 PM UTC

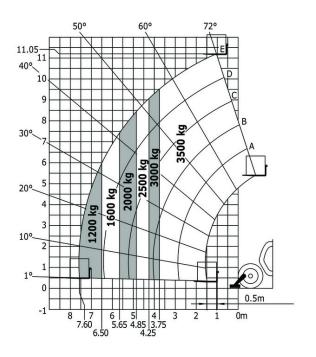
| Capacities | Metric |
|--|--|
| Max. capacity | 3500 kg |
| Max. lifting height | 11.05 m |
| Max. outreach | 7.75 m |
| Breakout force with bucket | 6400 daN |
| Neight and dimensions | |
| Dverall length to carriage | l11 5.37 m |
| Dverall width | b1 2.28 m |
| Dverall height | h17 2.42 m |
| Wheelbase | y 2.88 m |
| Ground clearance | m4 0.42 m |
| Dverall cab width | b4 0.88 m |
| Filt-up angle | a4 12 ° |
| Filt-down angle | a5 110 ° |
| External turning radius (over tyres) | Wa1 3.65 m |
| Jnladen weight (with forks) | 8870 kg |
|)verall weight | 8870 kg |
| | |
| yres type | Pneumatic Alliance 400/80 - 24 - 162A8 |
| Standard tyres | |
| Forks length / width / section | l / e / s 1200 mm x 125 mm / 45 mm |
| Performances | |
| .ifting | 8.50 s |
| owering | 7 s |
| ixtension | 13 s |
| Retraction | 9 s |
| Crowd | 5 s |
| Dump | 3.80 s |
| Engine | |
| Engine brand | Deutz |
| Engine norm | Stage V / Tier 4 final |
| Engine model | TD 3.6 L |
| Number of cylinders / Capacity of cylinders | 4 - 3621 cm ³ |
| .C. Engine power rating - Power (kW) | 55.92 kW / 55.40 kW |
| Max. torque / Engine rotation | 330 Nm @ 1600 rpm |
| Drawbar pull (Laden) | 8000 daN |
| Transmission | |
| Fransmission type | Torque converter |
| Number of gears (forward / reverse) | 4 / 4 |
| Nax. travel speed | 24.90 km/h |
| Parking brake | Automatic negative parking brake |
| Service brake | Oil-Immersed multi-discs braking on front axle |
| lydraulics | |
| - Hydraulic pump type | Gear pump |
| Hydraulic flow / Pressure | 125 l/min / 270 bar |
| Fank capacities | |
| ingine oil | 10 |
| łydraulic oil | 140 |
| Fuel tank | 120 |
| Noise and vibration | |
| loise at driving position (LpA) | 78 dB |
| Voise to environment (LwA) | 103 dB |
| /ibration on hands/arms | < 2.50 m/s ² |
| Miscellaneous | < 2.30 II/S* |
| Steering wheels (front / rear) | 2/2 |
| | |
| Drive wheels (front / rear) | 2/2 Chandrad EN 15000 / Ophin DODC _ 5000 Lavel |
| Safety / Safety cab homologation Controls | Standard EN 15000 / Cabin ROPS - FOPS Level JSM |

MT 1135 easy ST5 - Dimensional drawing

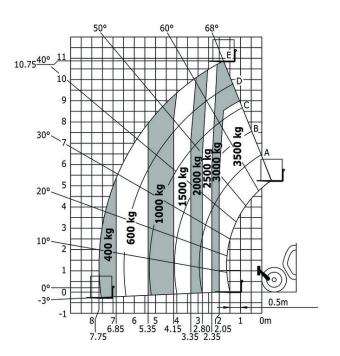


MT 1135 easy ST5 - Load chart

Machine on stabilisers with forks - with levelling device Metric



Machine on tyres with forks - with levelling Metric





Head Office B.P. 249 - 430 rue de l'Aubinière 44150 Ancenis Cedex - France Tel: +33 (0)2 40 09 10 11 - Fax: +33 (0)2 40 09 10 97 www.manitou.com



This publication provides a description of the configuration versions and options for Manitou products, which may differ for equipment. The equipment presented in this brochure may be part of a series, as an option, or it may not be available, depending on the versions. Manitou reserves the right, at any time and without notice, to amend the specifications described and represented. The specifications provided do not bind the manufacturer. For more details, please contact your Manitou agent. This is not a contractually binding document. The presentation of the products is not contractually binding. List of specifications non-exhaustive. The logos as well as the visual identity of the company are owned by Manitou and cannot be used without authorisation. All rights reserved. The photos and diagrams contained in this brochure are only provided for consultation and information purposes.

MANITOU BF SA - Limited company with board of directors - Share capital: 39,668,399 euros - 857 802 508 RCS Nantes