Technical sheet:

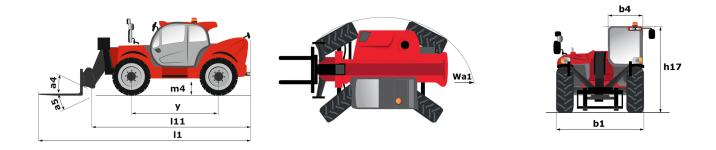
# MT 1440 A ST5





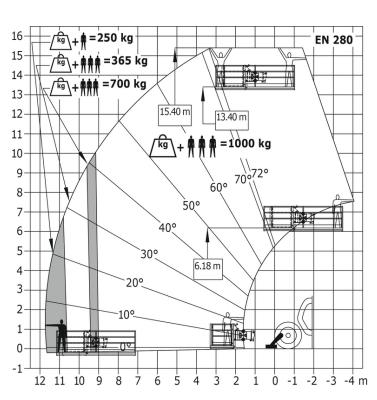
Capacities	Metric	
Max. capacity	4000 kg	
Max. lifting height	13.53 m	
Max. outreach	9.46 m	
Breakout force with bucket	7916 daN	
Weight and dimensions		
Overall length to carriage	l11 6.13 m	
Overall width	b1 2.42 m	
Overall height	h17 2.45 m	
Wheelbase	y 3.07 m	
Ground clearance	m4 0.37 m	
Overall cab width	b4 0.89 m	
Filt-up angle	a4 12 °	
Tilt-down angle	a5 114 °	
	Wa1 3.97 m	
External turning radius (over tyres)		
Jnladen weight (with man basket)	11620 kg	
Fyres type	Pneumatic	
Standard tyres	Alliance 400/80 - 24 - 162A8	
orks length / width / section	I / e / s 1200 mm x 125 mm / 45 mm	
Performances		
ifting	16 s	
owering	14 s	
extension	19.30 s	
Scoop	4 s	
Dump	4 s	
Engine		
Engine brand	Deutz	
Engine norm	Stage V	
Engine model	TCD 3.6L	
Number of cylinders / Capacity of cylinders	4 - 3621 cm <sup>3</sup>	
.C. Engine power rating - Power (kW)	100 Hp / 75 kW	
Max. torque / Engine rotation	410 Nm @ 1600 rpm	
Drawbar pull (Laden)	9930 daN	
Transmission		
Fransmission type	Torque Converter	
Number of gears (forward / reverse)	4/4	
Max. travel speed	24.90 km/h	
Parking brake	Automatic parking brake	
Service brake	Oil-immersed multi-discs braking on front	0 roor ovi
	On-initinessed industries blaking on front	a leal axi
Hydraulics	0	
Hydraulic pump type	Gear pump	
Hydraulic flow / Pressure	167 l/min / 270 Bar	
Tank capacities		
Engine oil	10	
Hydraulic oil	135 I	
uel tank	140	
DEF tank capacity	22.60 l	
Noise and vibration		
loise at driving position (LpA)	79 dB	
loise to environment (LwA)	106 dB	
fibration on hands/arms	< 2.50 m/s <sup>2</sup>	
Compatible platform		
latform capacity	Q 1000 kg	
lumber of people (inside)	3	
Platform dimensions (length x width)	lp / ep 5000 mm x 1200 mm	
Platform weight*	1150 kg	
Miscellaneous	.100 kg	
Steering wheels (front / rear)	2/2	
Drive wheels (front / rear)	2/2	
Safety cab homologation	ROPS - FOPS cab (level 2)	
Sarety can nomologation Controls	JSM	

### MT 1440 A ST5 - Dimensional drawing

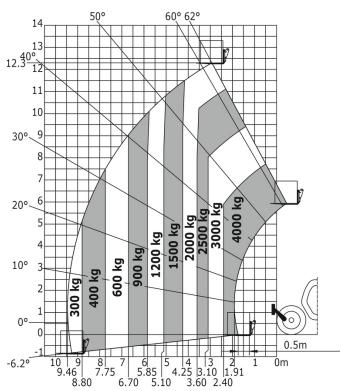


#### MT 1440 A ST5 - Load chart

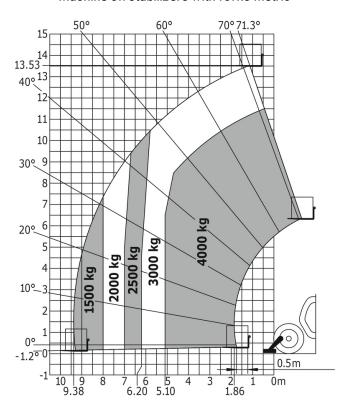
Machine on stabilizers with bucket basket and levelling device Metric



## Machine on tyres with forks - with levelling Metric



## Machine on stabilizers with forks Metric







Siège Social 430 rue de l'Aubinière - 44150 Ancenis Cedex - France Tel: +33(0)2 40 09 10 11 - Fax: +33 (0)2 40 09 10 97 www.manitou.com



This brochure describes versions and configuration options for Manitou products which may be fitted with different equipment. The equipment described in this brochure may be standard, optional or not available depending on version. Manitou reserves the right to change the specifications shown and described at any time and without prior warning. The manufacturer is not liable for the specifications given. For more information, contact your Manitou dealer. Non-contractual document. Product descriptions may differ from actual products. List of specifications is not comprehensive. The logos and visual identity of the company are the property of Manitou and may not be used without authorisation. All rights reserved. The photos and diagrams contained in thisbrochure are provided for information only.

MANITOU BF SA - Limited company with board of directors - Share capital: 39,668,399 euros - 857 802 508 RCS Nantes