Technical sheet :

MHT 790 MINING ST5

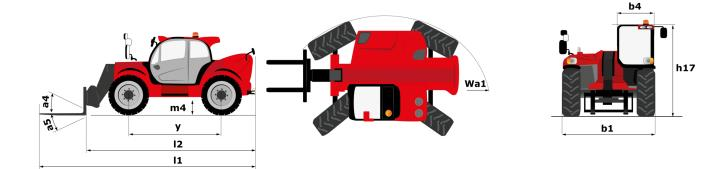




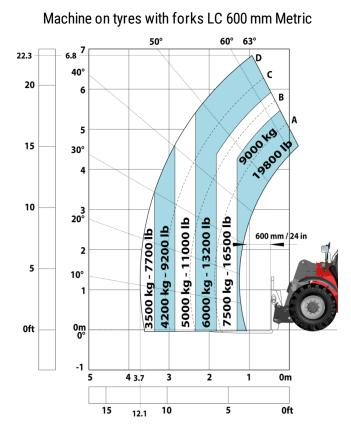
MHT 790 MINING ST5 Created on November 17, 2022 at 7:56:30 AM UTC

Capacities	Metric
Max. capacity	9000 kg
Load centre of gravity	c 600 mm
Max. lifting height	6.80 m
Max. outreach	3.70 m
Weight and dimensions	
Unladen weight (with forks)	13160 kg
Ground clearance	m4 0.44 m
Wheelbase	y 2.87 m
Length to face of forks	i2 5.21 m
Overall width	b1 2.47 m
Overall height	h17 2.50 m
Overall cab width	b4 0.93 m
Tilt-down angle	a5 125 °
Tilt-up angle	a4 12 °
External turning radius (over tyres)	Wa1 4.89 m
Forks length / width / section	I / e / s 1200 mm / 60 mm
Wheels	
Standard tyres	445/65 R22,5
Number of front wheels / rear wheels	2 / 2
	2/2
Steering wheels (front / rear)	2/2
Drive wheels (front / rear)	
Steering mode	2 wheel steer, 4 wheel steer, Crab mode
Engine	
Engine brand	Yanmar
Engine norm	Stage V / Tier 4
Engine model	4TN107HT-5SMUF
Number of cylinders / Capacity of cylinders	4 - 4567 cm ³
I.C. Engine power rating / Power (kW)	106.63 kW / 105 kW
Max. torque / Engine rotation	602 Nm@1500 rpm
Engine cooling system	Water
Battery / Batteries capacity	12 V / 180 Ah
Drawbar pull (Laden)	10905 daN
Transmission	
Transmission type	Hydrostatic
Number of gears (forward / reverse)	2/2
Max. travel speed	35 km/h
Parking brake	Automatic negative parking brake
Service brake	Oil-immersed multi-discs braking on front & rear as
Hydraulics	
Hydraulic pump type	Variable displacement pump
Hydraulic flow - Pressure	185 l/min - 270 bar
Tank capacities	
Engine oil	13
Hydraulic oil	151
Fuel tank	165
Noise and vibration	
Noise at driving position (LpA)	79.70 dB
Noise to environment (LwA)	103 dB
Vibration on hands/arms	< 2.50 m/s²
Miscellaneous	
Safety / Safety cab homologation	Standard EN 15000 - Cabin ROPS - FOPS Level 2
Controls	JSM

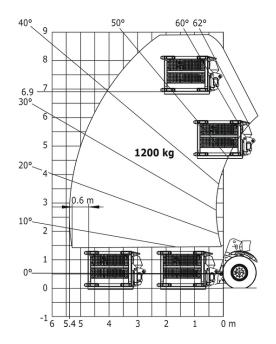
MHT 790 Mining ST5 - Dimensional drawing



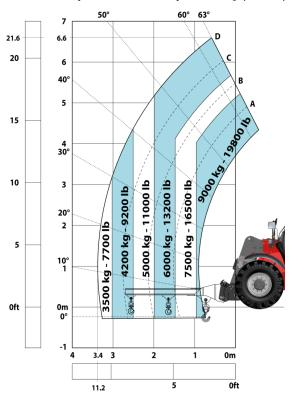
MHT 790 Mining ST5 - Load chart




Machine on tyres with underground mining platform (Metric)

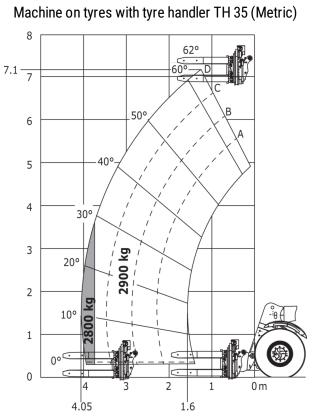


Machine on tyres with 3-hook jib 9000 kg (Metric)



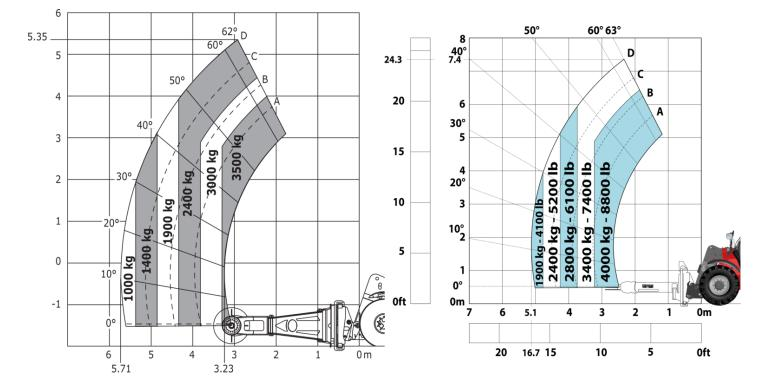
Machine on tyres with winch 9000 kg (Metric)



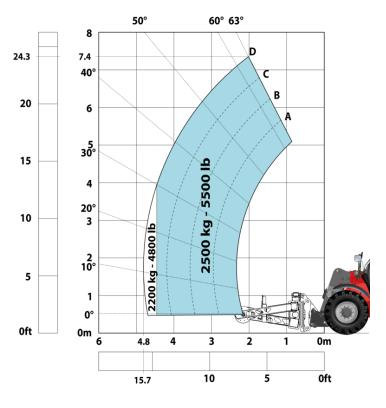


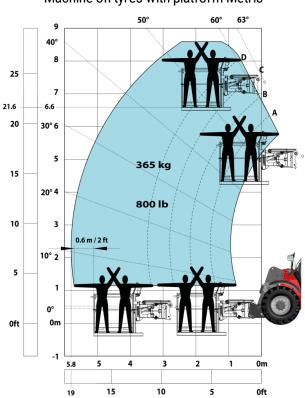
Machine on tyres with tyre handler TH 51 (Metric)

Machine on tyres with cylinder handler CH 4 (Metric)



Machine on tyres with tyre handler TH 49 (Metric)





Machine on tyres with platform Metric

Mining Specifications

		MHT 790 M
ifting function		
amera in boom head with screen in cab		0
Clamp predisposition (controls from cabin)	S	
Comfort Ride Control (CRC) boom suspension		0
Working platform predisposition with remote control		S
Lighting		
Brake Lights ON When Park Brake ON		S
Flat Led Rotating Beacon		S
LED Flashing Lights On Cabin (Marker Lights)		S
LED tramming lights		S
LED work lights on the boom (x2)		s
LED working lights on cab (x4 : 2 front + 2 rear)		S
Motorization/Power		3
Hydraulic hose sleeve burst protection	1	0
Radiator safety cap		S
Operator station	1	3
Roof and Windshield Guard	1	S
	1	3
Other options		
Battery + Starter Isolators + Jump Start Receptacle		S
Stainless steel tool box		S
Secondary functions		
Automatic Greasing System (AGS) - chassis + boom		0
Security		
"Guardian Angel" System Level 1		S
360° visibility safety system		S
Boom cylinder lock		S
Emergency steering		S
Emergency stop: 1 in cab, 2 on external		S
Fire suppression system		0
Fuse board protection - MHT's		S
High visibility reflective strips		S
Loose wheel nut indicators		S
Marking - Warning & Danger decals		S
Mining protection grids: right, left and back windows		S
Negative brakes on front & rear axles		S
Steel Protection Guards on all working and road lights		S
System with attachments recognition (E-reco)		S
Wheel chocks		S
		•



Head Office B.P. 249 - 430 rue de l'Aubinière 44150 Ancenis Cedex - France Tel: +33 (0)2 40 09 10 11 - Fax: +33 (0)2 40 09 10 97 www.manitou.com



This publication provides a description of the configuration versions and options for Manitou products, which may differ for equipment. The equipment presented in this brochure may be part of a series, as an option, or it may not be available, depending on the versions. Manitou reserves the right, at any time and without notice, to amend the specifications described and represented. The specifications provided do not bind the manufacturer. For more details, please contact your Manitou agent. This is not a contractually binding document. The presentation of the products is not contractually binding. List of specifications non-exhaustive. The logos as well as the visual identity of the company are owned by Manitou and cannot be used without authorisation. All rights reserved. The photos and diagrams contained in this brochure are only provided for consultation and information purposes.

MANITOU BF SA - Limited company with board of directors - Share capital: 39,668,399 euros - 857 802 508 RCS Nantes