Technical sheet:

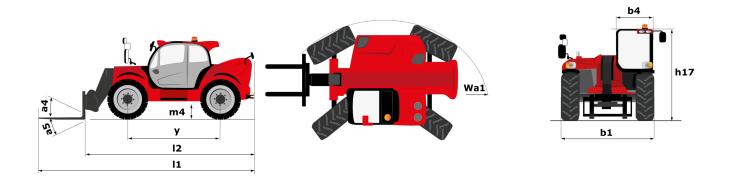
MHT 10135 ST5





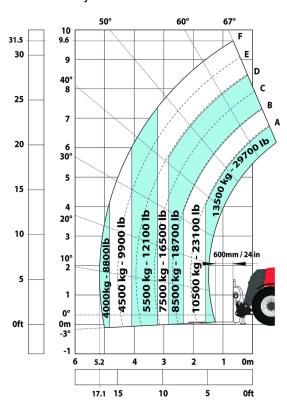
Capacities	Metric
Max. capacity	13500 kg
Load centre of gravity	c 600 mm
Max. lifting height	9.60 m
Max. outreach	5.20 m
Weight and dimensions	
Overall length	l1 7.35 m
Unladen weight (with forks)	19900 kg
Ground clearance	m4 0.43 m
Wheelbase	y 3.37 mm
Length to face of forks	l2 6.15 m
Overall width	b1 2.51 m
Overall height	h17 2.99 m
Overall cab width	b4 0.95 m
Tilt-down angle	a5 105 °
Tilt-up angle	a4 12 °
External turning radius (over tyres)	Wa1 5.37 m
Forks length / width / section	I / e / s 1200 mm x 180 mm / 75 mm
Frame levelling corrector	a9 9°
Wheels	
Standard tyres	17,5 <u>-</u> R25
Number of front wheels / rear wheels	2/2
Drive wheels (front / rear)	2/2
Steering mode	2 wheel steer, 4 wheel steer, Crab mode
Engine	Z Wileel Steel, 4 Wileel Steel, Clab Illoue
Engine brand	Yanmar
Engine norm	Stage V / Tier 4
•	Stage v / Her 4 4TN107FTT-6SMU1
Engine model	41N107F1F65MU1 4 - 4567 cm ³
Number of cylinders / Capacity of cylinders	
I.C. Engine power rating / Power (kW)	173 Hp / 127 kW
Max. torque / Engine rotation	805 Nm@1500 rpm
Engine cooling system	Water
Number of batteries	2
Battery / Batteries capacity	12 V / 120 Ah
Transmission	
Transmission type	Hydrostatic
Number of gears (forward / reverse)	2/2
Max. travel speed	30 km/h
Parking brake	Automatic negative parking brake
Service brake	Oil-immersed multi-discs braking on front & rear axles
Hydraulics	
Hydraulic pump type	Load sensing pump
Hydraulic flow - Pressure	185 I/min - 350 Bar
Tank capacities	
Engine oil	13 I
Hydraulic oil	290
Fuel tank	315 I
Diesel Exhaust fluid (AdBlue® type)	241
Miscellaneous	
Safety cab homologation	ROPS - FOPS cab (level 2)
Controls	JSM

MHT 10135 ST5 - Dimensional drawing

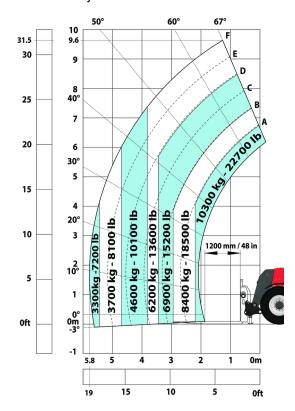


MHT 10135 ST5 - Load chart

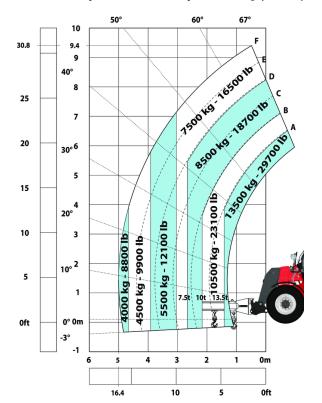
Machine on tyres with forks LC 600 mm Metric



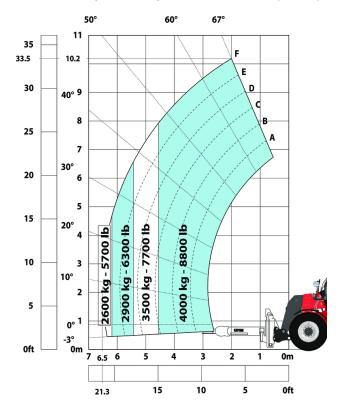
Machine on tyres with forks LC 1200 mm Metric



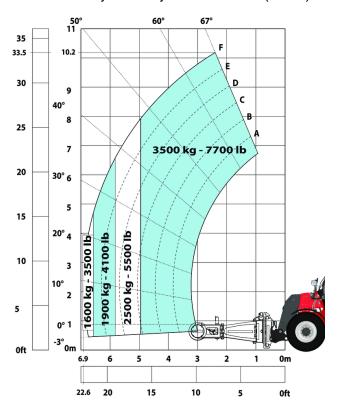
Machine on tyres with 3-hook jib 13500 kg (Metric)



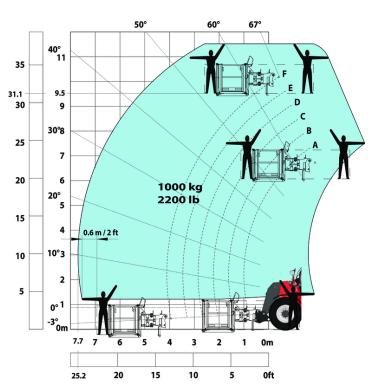
Machine on tyres with cylinder handler CH 4 (Metric)



Machine on tyres with tyre handler TH 51 (Metric)



Machine on tyres with platform Metric







Siège Social 430 rue de l'Aubinière - 44150 Ancenis Cedex - France Tel: +33(0)2 40 09 10 11 - Fax: +33 (0)2 40 09 10 97 www.manitou.com



This brochure describes versions and configuration options for Manitou products which may be fitted with different equipment. The equipment described in this brochure may be standard, optional or not available depending on version. Manitou reserves the right to change the specifications shown and described at any time and without prior warning. The manufacturer is not liable for the specifications given. For more information, contact your Manitou dealer. Non-contractual document. Product descriptions may differ from actual products. List of specifications is not comprehensive. The logos and visual identity of the company are the property of Manitou and may not be used without authorisation. All rights reserved. The photos and diagrams contained in thisbrochure are provided for information only.

MANITOU BF SA - Limited company with board of directors - Share capital: 39,668,399 euros - 857 802 508 RCS Nantes